

PREMIUM GAS LOG SETS

Vent-Free Collection

Dual listed for vented applications

RH PETERSON co.



# **G10 Series**

Featuring the popular burnt through front log, the G10 Series is available in five attractive log styles: Charred Frontier Oak, Charred Aged Split Oak, the striking Charred Alpine Birch, Charred Gnarled Split, and Gnarled Oak (all ceramic refractory log sets). Lively flames and a large ember bed with Bryte Coals highlight the handcrafted logs, adding efficient heat and unmatched beauty to your fireplace.











The G10 Series is available for Natural or Propane gas in 16"/18" and 24"/30" sets, with variable BTU ratings from 19,000 to 37,000. Lava granules, embers, and Bryte Coals are included with the unit. Stainless steel models are available for added durability and use in outdoor rooms.

### 5 log styles to choose from, sizes 16/18", 24", & 30":

CHAS-\*\* Charred Frontier Oak Gas Logs
CHAS-\*\* Charred Aged Split Oak Gas Logs
CHAB-\*\* Charred Alpine Birch Gas Logs
CHGS-\*\* Charred Gnarled Split Gas Logs
GNO-\*\* Gnarled Oak Gas Logs

### A number of control options are available including:

- · Manual control
- · Remote with variable flame height control (-15)
- Remote with variable flame height control, electronic ignition, & on demand pilot (-01V)



**G10-24/30**Gas Burner
w/ manual control



G10-24/30-SS Stainless Steel Gas Burner w/ manual control

<sup>\*\*</sup> Insert size (e.g. CHFR-24). Add "P" for Propane (e.g. G10-24/30P).

# **G18 Series**

The Evening Fyre, Evening Fyre Charred, and the Evening Fyre Split log sets are featured on the advanced G18 Vent-Free Burner System. The logs are sculpted and hand-painted with distinctive charring on the front log, mimicking a wood fire. The dramatic ember bed, with Bryte Coals and two wood chunk decorative covers, enhance the warmth and beauty of the log set.











The G18 Series is available for Natural or Propane gas in 16/18" and 24/30" sets, with variable BTU ratings from 22,000 to 38,000. Lava granules, embers, and Bryte Coals are included with the unit. See-thru sets are also available in 16/18" and 24" sizes with BTU's ranging from 29,000 to 40,000.

### 3 log styles to choose from, sizes 16/18", 24", & 30":

**EFV-\*\*** Evening Fyre Gas Logs

**ECV-\*\*** Evening Fyre Charred Gas Logs

**ESV-\*\*** Evening Fyre Split Gas Logs

### A number of control options are available including:

- Manual control
- Remote with variable flame height control (-15)<sup>†</sup>
- Remote with variable flame height control, electronic ignition, & on demand pilot (-01V)

 $<sup>^{\</sup>dagger}$  See-thru burners are only available with "-15" control valve option.



<sup>\*\*</sup> Insert size (e.g. EFV-24). Add "P" for Propane (e.g. G18-24/30P).

# **G19A Series**

The newest innovation in vent-free gas logs is the G19A Burner System. This clean burning system provides a dazzling flame pattern and offers two distinctive styles of logs. The uniquely designed front log mimics real wood and the glowing embers enhance the beauty and realism of this system.



The G19A & ODG15 Series is available for Natural or Propane gas in 18"/20" and 24"/30" sets, with variable BTU ratings from 23,000 to 40,000. Lava granules and embers are included with the unit.

### 2 log styles to choose from, sizes 18", 24", & 30":

FTO-\*\* Foothill Oak Gas Logs

FTSO-\*\* Foothill Split Oak Gas Logs

<sup>\*\*</sup> Insert size (e.g. FT0-**24**). Add "**P**" for Propane (e.g. G19A-24/30-15<u>P</u>).





#### A number of control options are available including:

- Remote with variable flame height control (-15)
- Remote with variable flame height control, electronic ignition, & on demand pilot (-01V)

## **ODG15 Outdoor Only Burner System**

The new ODG15 is the first Real Fyre **ventless** burner system designed for outdoor installation only. Certified to the ANSI Z21.97/CSA 2.41 outdoor decorative gas appliance standard, the ODG15 is offered in 24/30" size with variable BTU ratings from 22,000 to 55,000, remote operated electronic controls (-02 or -2VT) and your choice of Foothill Oak or Foothill Split Oak log sets. The burner pan is constructed of stainless steel and comes in either natural gas or propane versions (add **P** at the end of the model # for propane).



#### A number of control options are available including:

- Remote with electronic ON/OFF control (-02)
- Remote with electronic variable flame height control (-2VT)



# **G9** Series

The traditional beauty of Golden Oak Designer, Split Oak or the new Meadow Oak logs add to the elegant burn of the G9 Vent-Free Burner System. Dancing flames and an ember bed, featuring an innovative reflective panel, offer comforting heat and fireside charm.







The G9 Series is available for Natural or Propane gas in 20", 24", and 30" sets, with BTU ratings from 21,000 to 36,000. Lava granules, embers, and Bryte Coals are included with the unit. See-thru sets are also available in 24" size with BTU rating of 39,000.

### 3 log styles to choose from, sizes 20", 24", & 30":

RD9-\*\* Golden Oak Designer Gas Logs

\$9-\*\* Split Oak Gas Logs

M9-\*\* Meadow Oak Gas Logs

## A number of control options are available for single-sided sets only; they include:

- Manual control
- Remote ON/OFF control (-12)
- Bluetooth Remote ON/OFF (for -12 control valve)
- Remote with variable flame adjusted control (-15)



- RF-BTSR1-G (w/ Golden Oak Cover)
- RF-BTSR1-B (w/ White Birch Cover)

### **Bluetooth ON/OFF Remote**

Use your cell phone to control your log set. (Compatible with -12 Control Valve only)





See-Thru Gas Burner with ON/OFF remote only

<sup>\*\*</sup> Insert size (e.g. RD9-24). Add "P" for Propane (e.g. G9-20/24/30P).

# **G8E Series**

Ideal for smaller fireplaces, the Valley Oak and the Split Valley Oak logs are featured on the G8E Vent-Free Burner System. Simple in design and function, this reliable system comes standard with a 20,000 BTU model. Also available is a unit designed for bedrooms† with 9,500 BTU's. A decorative front panel and knob cover are included to enhance the realistic look of your fireplace.

<sup>†</sup>Where permitted by code.



The G8E Series is available for Natural or Propane gas in 16", 20", and 24" sets, with BTU ratings of 20,000 or 9,500.

### 2 log styles to choose from, sizes 16", 20", & 24":

V08E-\*\* Valley Oak Gas Logs
SV08E-\*\* Split Valley Oak Gas Logs

### **Burner Kits:**

G8E-16/20/24 G8E Series Burner Kit (20,000 BTU)
G8E-16/20/24R G8E Series Burner Kit (9,500 BTU)
(can be installed in bedrooms)

## A number of control options are available including:

- Manual control
- Remote ON/OFF control (-12)
- Bluetooth Remote ON/OFF (for -12 control valve)
- Remote with variable flame height control (-15)



- RF-BTSR1-G (w/ Golden Oak Cover)
- $\bullet \, RF\text{-}BTSR1\text{-}B \, \text{(w/ White Birch Cover)}$

### **Bluetooth ON/OFF Remote**

Use your cell phone to control your log set. (Compatible with -12 Control Valve only)





### Further enhance your hearth with our selection of Premium Accessories (see page 11)



Pine Cones (PC-4)



Acorns (AC-6)



Lava Fyre Coals (LFC-6)

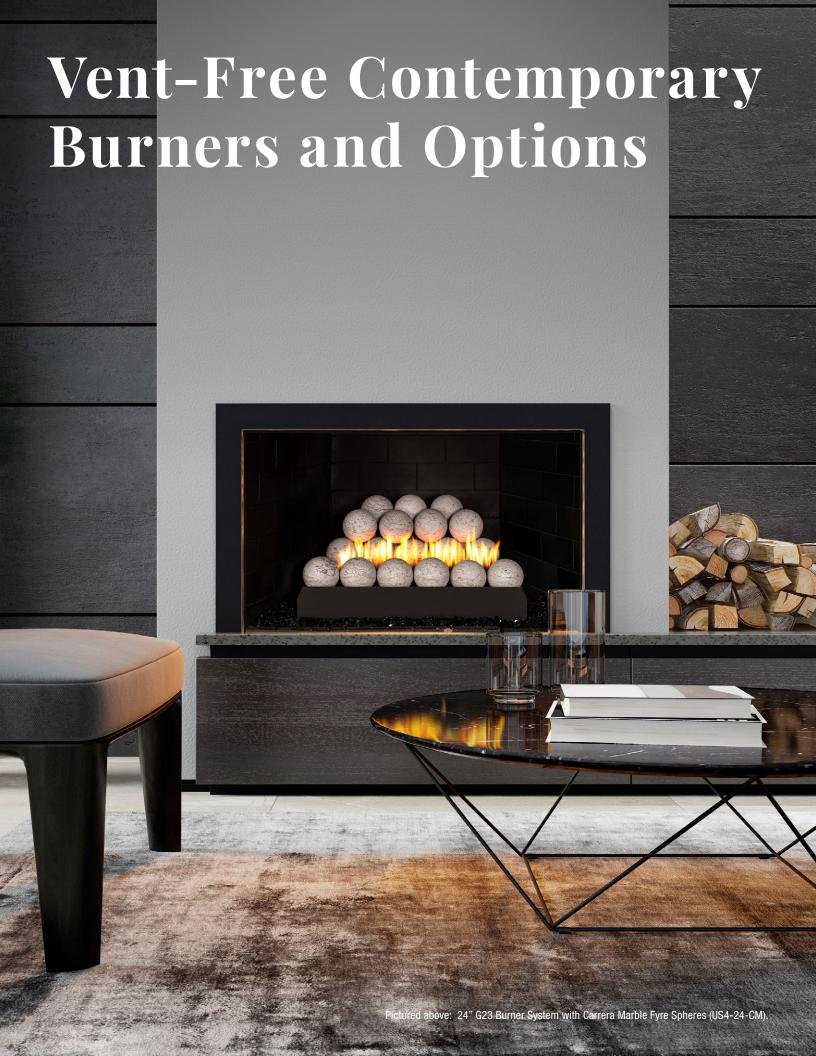


Wood Chips (WCH-6)



Pine Cone/Wood Chip Decor Pack (DP-2)

<sup>\*\*</sup> Insert size (e.g. V08E-24). Add "P" for Propane (e.g. G8E-16/20/24P).





# **G23 Series**

Designed to showcase the modern look of Fyre Spheres in a vent-free setting, the new G23 burner system comes in popular 18" and 24" sizes with a choice of ODS equipped and ANSI certified millivolt or electronic remote control. The 4" diameter model US4 Carrera Marble, Epic Black and Graystone spheres are designed specially for pinned placement on the burner pan. Choose natural gas or propane models.



4" Carrera Marble (US4-\*\*-CM)





The G23 Series is available for Natural or Propane gas in 18" and 24" sizes, with BTU ratings from 28,000 to 37,000. ODS Safety System, removable front panel and connector kit are included with the unit.

#### 3 Fyre Sphere styles to choose from, sizes 18" & 24":

**US4-\*\*-CM** 4" Carrera Marble (18"= 16 pcs. // 24"= 22 pcs.)

**US4-\*\*-EB** 4" Epic Black (18"= 16 pcs. // 24"= 22 pcs.)

**US4-\*\*-GS** 4" Graystone (18"= 16 pcs. // 24"= 22 pcs.)

#### A number of control options are available including:

- Remote ON/OFF control (-12)
- Bluetooth Remote ON/OFF (for -12 control valve)
- Remote with variable flame height control, electronic ignition, & on demand pilot (-01V)





- RF-BTSR1-G (w/ Golden Oak Cover)
- RF-BTSR1-B (w/ White Birch Cover)

### **Bluetooth ON/OFF Remote**

Use your cell phone to control your log set. (Compatible with -12 Control Valve only)

<sup>\*\*</sup> Insert size (e.g. US4-24-CM). Add "P" for Propane.

# **G21 Series**

CONTEMPORARY BURNER

This all 304 stainless steel burner burns cleanly with glass/ gems directly on burner ports, providing a beautiful sea of flames. Only 10½" front-to-back, the mirrored front and back panels create a high and deep flame appearance. With its sleek lines, wide variety of choices for accessorizing (many unique colors in Fyre Gems and Fyre Glass), and a striking polished mirror finish, the G21 is the perfect addition to any contemporary hearth.



Gold Reflective Fyre Glass (GL-10-HR)

#### **Burner Kits:**

G21-GL-\*\*-12 G21 Series Glass Burner Kit

**G21-GL-2-\*\*-12** G21 Series Glass Burner Kit (see-thru)

\*\* Insert size (e.g. G21-GL-24-12). Add "P" for Propane.

See-Thru models available in 18" & 24" sizes only.



- RF-BTSR1-G (w/ Golden Oak Cover)
- RF-BTSR1-B (w/ White Birch Cover)

#### **Bluetooth ON/OFF Remote**

Use your cell phone to control your log set. (Compatible with -12 Control Valve only)



Amount of glass or gems required is  $7\frac{1}{2}$  lbs for 18", 10 lbs for 24", 15 lbs for 30" burner, 10 lbs for 18" see-thru, and  $12\frac{1}{2}$  lbs for 24" see-thru.

## **Fyre Glass**



Azuria (GL-xx-F)



Black (GL-xx-B)



Bronze (GL-xx-Z)



Caribbean Blue (GL-xx-N)



Clear (GL-xx-C)



Emerald (GL-xx-E)



Star Fyre (GL-xx-W)

## **Reflective Fyre Glass**



Azuria Reflective (GL-xx-FR)



Black Reflective (GL-xx-BR)



Bronze Reflective (GL-xx-ZR)



Caribbean Blue Reflective (GL-xx-NR)



Copper Reflective (GL-xx-QR)



Emerald Reflective (GL-xx-ER)



Gold Reflective (GL-xx-HR)



Champagne Reflective (GL-xx-CR)

## Fyre Gems



Black Pearl (GLG-xx-J)



Blue Topaz



Champagne (GLG-xx-D)



Deep Amber



Emerald (GLG-xx-E)



Glacier (GLG-xx-C)



Sapphire (GLG-xx-S)



Ruby (GLG-xx-RY)

<sup>\*\*</sup> When ordering glass or gems insert the amount desired in place of the "xx". 5 for 5 lbs, 7 for 7½ lbs, 10 for 10 lbs, and 40 for 40 lbs. Example: GL-10-HR. The total amount of glass and gems used must not exceed the amount listed above.

## **Premium Accessories**

### **Bluetooth Control**

Use your smart phone to control your Real Fyre gas logs! Compatible with selected Real Fyre vent-free ON/OFF controlled burners (-12), the compact battery operated **Real Fyre Bluetooth Control** connects easily to your appliance...then download the app and you're ready to go. Choose oak or white birch wood chunk covers to conceal and protect the receiver in your fireplace.



## **Fyrebacks**

The Real Fyre® collection of Fyrebacks is specially designed to augment the flame reflection in your fireplace while providing a functional backdrop for your fire logs or Contemporary Alternative products. Contemporary or Traditional styles are available in either satin stainless steel, polished stainless steel, or a black porcelain finish.



**Traditional Fyrebacks** 

FINISHES	SMALL	MEDIUM	LARGE	X-LARGE
Satin Stainless	FBS-18	FBS-24	FBS-30	FBS-36
Polished Stainless	FBSP-18	FBSP-24	FBSP-30	FBSP-36
Black Porcelain	FBSB-18	FBSB-24	FBSB-30	FBSB-36



**Contemporary Fyrebacks** 

FINISHES	SMALL	MEDIUM	LARGE	X-LARGE
Satin Stainless	FBC-18	FBC-24	FBC-30	FBC-36
Polished Stainless	FBCP-18	FBCP-24	FBCP-30	FBCP-36
Black Porcelain	FBCB-18	FBCB-24	FBCB-30	FBCB-36

### **Decorative Accessories**

Create a cozy and elegant environment in your home with Real Fyre® Gas Logs. To further enhance your hearth, select from an array of additional wood chunks, acorns, pine cones and lava media.



Charred Birch Decorative Cover (WCBC-1)



Charred Birch Decorative Wood Chunk (WCAB-1)



Wood Chip Ring (WCRD-1)



Wood Chips (WCH-6)



Pine Cone/Wood Chip Decor Pack (DP-2)



Pine Cones (PC-4)



Acorns (AC-6)



Lava Fyre Coals (LFC-6)



Lava Fyre Granules (LF-5)

## Burner BTU Ratings and Warranty Info.

## Vent-Free Burner Systems BTU Ratings \* (BTU x 1000)

BURNER SYSTEM	16/18"		18"		18/20"		24"		24/30"		30"		16/20/24"		20/24/30"	
	NG	LP	NG	LP	NG	LP	NG	LP	NG	LP	NG	LP	NG	LP	NG	LP
G8E Series													20	20		
G9 Series															36	36
<b>G9 Series</b> (See-Thru)							39	39								
G10 Series	35	32							37	37						
G18 Series	30	30							38	38						
G18 Series (See-Thru)	39	39					40	40								
G19A Series					34	30			40	36						
ODG15 Series									55	45						
G21 Series			30	27			35	30			40	35				
G21 Series (See-Thru)			37	35			40	40								
G23 Series			28	28			37	37								

<sup>\*</sup>BTU Ratings when burners are on **High Setting** (when applicable).

